ISSN : 0974 - 7435



FULL PAPER BTALJ, 7(8), 2013 [320-324]

Effect of microbial inoculants (VAM and PSB) on soil physicochemical properties

A.Sandhya¹, T.Vijaya², G.Narasimha^{3*}

¹Department of Biotechnology, SE & T, Sri Padmavati Mahila University, Tirupati, (INDIA) ²Department of, Botany, Sri Venkateswara University, Tirupati, (INDIA) ³Department of Virology, Sri Venkateswara University, Tirupati, (INDIA) E-mail: gnsimha123@rediffmail.com

Abstract

The aim of this study is to determine the effects of microbial inoculants, (microbial fertilizers) on soil physico-chemical properties Supplementation of biofertilizers such as Vesicle Arbuscular Mycorrhizal (VAM). Fungi, and phosphate solubilizing bacteria (PSB). Supplementation of bioinoculents to soil improved the physical properties such as colour, and chemical characteristics, organic carbon, nitrogen, phosphorous, potassium, and lowered the electrical conductivity (EC).. With increasing the soil incubation time also these parameters are improved in soil treated with microbial inoculants than control. Improved physical and chemical parameters in test soil in this study is an indication of improvement of soil fertility due improved microbial and their biochemical and metabolic activities © 2013 Trade Science Inc. - INDIA

INTRODUCTION

The rhizosphere is a heterogeneous, continuous and natural habitat in which different types of interactions occur between soil microbes and plants. The beneficial plant microbe interaction in the rhizosphere is the primary determinants of plant health and soil fertility. Concentrated efforts are being made worldwide to develop nutrient use-efficient crop cultivars responsive to bio-fertilizers to increase crop yield and also to maintain soil good health. The current emphasis is on sustainable agriculture, which uses less of chemical inputs like fertilizers and pesticides having adverse effect on soil health, fertility and environment. Thus, use of

KEYWORDS

Microbial inoculants; VAM; PSB; Physico-chemical properties of soil.

microbial inoculants play an important role in sustainable agriculture. Arbuscular Mycorrhizal (AM) fungi are found in most of the soils around the world, and they form association with 80% of all terrestrial plant roots^[1]. The VAM fungi improve plant growth through mineralization of nutrients. Nutrient absorption is due to external hyphae of the fungus proliferating beyond the nutrient depletion zone and reaching the source of nutrients. Mycorrhizal fungi appear to be extremely advantageous to crops grown in soils with low fertility. The improved plant growth is also attributed to the production of growth promoting substances, tolerance to drought, salinity and transplantation shock, resistance to soil-borne plant pathogens and synergetic interactions with other beneficial rhizosphere microorganisms^[2].

There are several microorganisms which can solubilize the unavailable phosphorous. The bacteria species, Bacillus megatherium, Bacillus polymyxa and Pseudomonas straita are an important phosphate solubilizing microorganisms and this group of bacterial strains are called as "plant growth promoting rhizobacteria" or PGPR. They solubilize the bound phosphorous through secretion of organic acids and phosphatase enzyme to make it available to the plant, resulting in the improved plant growth and yield. They may also release soluble inorganic phosphate into soil through decomposition of phosphate rich organic compounds^[3]. Inoculation of plants with microbial symbionts, mycorrhizal fungi and bacteria, helps plant establishment and improvement of physico-chemical and biological properties of the soil. In view of the importance of microbial inoculants, the present work was carried out to investigate the influence of microbial inoculants (bioferilizers), VAM and PSB on soil physical and chemical properties.

MATERIALS AND METHODS

The soil samples were collected from area of S.V. University Botanical Garden, Tirupati, These soil samples treated with individual VAM and PSB and combination with PSB+VAM in separate pots the control was contained without treatment of bioinoculents. The soil in the pots were incubated and at different time intervals 30,60 and 90 days intervals. The soil soil sample was taken in each intervals and air dried under shade and grounded with wooden pestle to break the clumps, and the samples are passed through 2 mm sieve. The physico-chemical properties of both control and test soil were analyzed at different time intervals by standard protocol procedure^[4].

RESULTS AND DISCUSSION

The physical and chemical properties of soil treated both VAM, PSB control samples were analyzed by standard protocols and the results listed in TABLE 1. In microbial inoculated soil the physical parameters were improved with increasing the soil incubation period than without treatment. For instance the soil pH and color altered in test soil than control. The pH of microbial inoculated soil was 7.22 where as in control 6.8, Slight increase in pH in test soil may be microbial action or releasing enzymes and secondary metabolites to the soil.

Higher organic carbon content was observed in microbial inoculated soil than control, Similarly soil treated with microbial inoculants improved the soil organic carbon content^[5,6]. In this study organic content test improved from 0.59-0.83 percentage. The soil in control pots was light brown in colour and in treatments the colour was intensity increased. Higher organic content in test soil gives darken and higher water holding capacity^[7]. Extra radical hyphae, fungal spore and bacterial population in treated plants attributes to the

| Treatments | рН | | | Organic carbon (%) | | | Electrical conductivity (µ mho.cm-1) | | |
|-------------------------|----------------------|--------|--------|--------------------|--------|--------|--------------------------------------|--------|--------|
| | Days after treatment | | | | | | | | |
| | 30 | 60 | 90 | 30 | 60 | 90 | 30 | 60 | 90 |
| T _{1(Control)} | 6.80 | 6.83 | 6.90 | 0.59 | 0.63 | 0.69 | 0.05 | 0.07 | 0.09 |
| | (0.00) | (0.00) | (0.06) | (0.01) | (0.02) | (0.00) | (0.00) | (0.00) | (0.00) |
| $T_{2(VAM)}$ | 7.00 | 7.15 | 7.22 | 0.65 | 0.70 | 0.78 | 0.04 | 0.05 | 0.07 |
| | (0.00) | (0.06) | (0.06) | (0.00) | (0.01) | (0.00) | (0.00) | (0.00) | (0.00) |
| T _{3(PSB)} | 7.00 | 7.10 | 7.20 | 0.59 | 0.63 | 0.74 | 0.04 | 0.04 | 0.04 |
| | (0.00) | (0.00) | (0.00) | (0.01) | (0.01) | (0.01) | (0.00) | (0.00) | (0.00) |
| $T_{4(VAM+PSB)}$ | 7.10 | 7.15 | 7.22 | 0.67 | 0.75 | 0.83 | 0.04 | 0.06 | 0.09 |
| | (0.00) | (0.06) | (0.06) | (0.01) | (0.00) | (0.01) | (0.00) | (0.00) | (0.00) |
| LSD | 0.00 | 0.08 | 0.09 | 0.01 | 0.02 | 0.01 | 0.00 | 0.00 | 0.00 |
| SE | 0.03 | 0.03 | 0.06 | 0.01 | 0.02 | 0.02 | 0.00 | 0.00 | 0.00 |

 TABLE : Physico- properties of the soil treated with/without VAM and PSB

Values within the brackets indicate standard deviation; Each value represents mean of six replications.

BioTechnology An Indian Journal

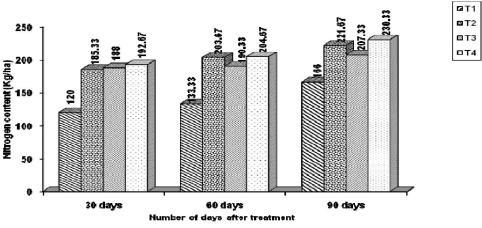
Full Paper C

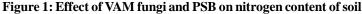
increased organic carbon content in soil. There was a slight decrease in the electrical conductivity of test soil than control. This might be due to the direct uptake, translocation and transfer of ions by mycorrhizal hyphae to the host plant^[8]. The lowered electrical conductivity of mycorrhizal soil demonstrates that VAM fungi have a profound effect on the ionic balance^[8,9].

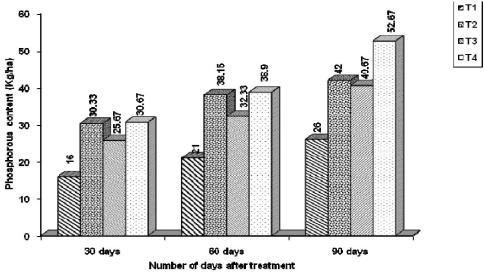
The Nitrogen, phosphorous, potassium content of test and control soils were analyzed and results shown in figures 1,2,3. With increasing the soil incubation periods, the total nitrogen content was increased which ranges from 166.00 to 230.33Kg/ha. Similar studies were reported earlier^[10-12]. Similarly, the soil type, form of nitrogen and total nitrogen content in to the host influence the nitrogen content in soil^[13]. The mycorrhizal fungi may contribute to an increased nitrogen status in the mycorrhizosphere by decomposing organic nitrogen

compounds. This activity might be accelerated in presence of phosphate solubilizing bacteria which could be the reason for more soil N content in dual inoculated plants.

The influence of microbial cultures on soil phosphorous content studied and results shown in Figure 2. Highest amount of Phosphorus content was observed in dual culture (VAM,PSB) inoculated soil (52.67Kg/ha) than either VAM (42.0Kg/ha) or PSB(40.67Kg/ha) alone than control (26.0Kg/ha) (Figure 2). With increasing the soil incubation period the soil phosphorous content also slightly increased in inoculated soils(Figure 2) The Increased phosphorus content id due to P_2O_5 availability and increased phosphatase activity in the soil. The decomposition of phosphate rich organic compounds release soluble inorganic P into the soil^[11,12,14].











FULL PAPER **₽**T1 155 **⊠**T2 ⊠Т3 150 DT4 Potassium content (Kg/ha) 145 33.67 140 135 130 125 120 115 90 days 30 days 60 days Number of days after treatment



In the present study the potassium content of the soil was significantly increased in all the treatments when compared to control (Figure 3). With increasing the soil incubation period the potassium content also slightly improved. For instance the potassium content on 30th day interval was 128.67 in control and 135.33, 132, 136 Kg/ha in VAM, PSB, VAM+PSB test soil. Where as in 90th day it increased upto a range of 138.67 in control and 151, 147.67, 153.67 Kg/ha in test soil. The response to K⁺ uptake by crops depends to an appreciable extent on the level of N nutrition. Generally, the better the crop is supplied with N, the higher the yield increase due to K⁺The release of organic acids and enzymes by the VAM and PSB might have accelerated the weathering process to release nutrients in soil^[11,12,15] reported an increase in K content in the rhizosphere soil of mycorrhizal treated.

CONCLUSIONS

The present study clearly indicates that supplementation of microbial cultures both individual and combination with Vesicle Arbuscular Mycorrhizal (VAM). Fungi, and phosphate solubilising bacteria (PSB). Improved the physicochemical properties like, pH, organic carbon, phosphorous and potassium contents in soil.. With increasing the soil incubation period of soil treated with/without microbial cultures the chemical properties also enhanced. Improved physicochemical properties, major nutrients, microbial population, and their enzymes are the sensitive indicators for soil fertility and plant growth.

REFERENCES

- O.A.Quilambo; Functioning of peanut (Arachis hypogea L.) under nutrientdeficiency and drought stress in relation to symbiotic association. Ph.D. Thesis. University of Groningen, the Netherlands, (2000).
- [2] R.Lakshmipathy, Balakrishna Gowda, K.Chandrika, D.J Bagyaraj; Symbiotic response of Garcinia indica to VA mycorrhizal inoculation. Indian Journal of Forestry, 26(2), 143-146 (2003).
- [3] A.R.Raja, K.H.Shah, M.Aslam, M.Y.Memon; Response of phosphobacterial andmycorrhizal inoculation in wheat. Asian Journal of Plant Sciences, 1(4), 322-323 (2002).
- [4] APHA-AWWA-WEF.Standard Methods for theExamination of Water and Waste Water; 20th Edition. American public health association, Americanwater works association, Water Federatio Washington, DC (2000).
- [5] Z.Kabir, R.T.Koide; Effect of autumn and winter mycorrhizal cover crops onSoil properties, nutrient uptake and yield of sweet corn in Pennsylvania, USA. Plant and Soil, 238, 205–215 (2002).
- [6] P.Ganesh, K.Tharmaraj, K.Kolanjinathan, S.Selvi Sabhanayagam, R.Suresh Kumar, S.Chinna Durai; Effect of organic manures and biofertilizers on physical, biological properties and growth of rice(ADT43) by field application studies. International Journal of Current Life Science, 1(1), 11-15 (2011).
- [7] I.Celik, I.Ortas, S.Kilic; Effect of mycorrhiza on some physical properties of achromoxeret soil. Soil

BioTechnology An Indian Journal

Full Paper a

and Tillage Research, **78**(1), 59-67 (**2004**).

- [8] R.Bhoopander, Giri Kapoor, K.G.Mukerji; Influence of arbuscular mycorrhizalfungi and salinity on growth, biomass and mineral nutrition of Acacia auriculiformis. Biol.Fertil.Soils, 38, 170-175 (2003).
- [9] S.S.Focchi, F.K.Dal Soglio, R.Carrenho, De Souza, P.E.Lovatp; Arbuscularmycorrhizal fungi in citrus cultivation under conventional and organic management. Pesquisa Agropecuaria Brasileira, 39(5), 469-476 (2004).
- [10] M.Patidar, A.L.Mali; Residual effect of farmyard manure,fertilizer and biofertilizer on succeeding wheat (Triticum aestivum). Indian Journal of Agronomy, **47(1)**, 26-32 (**2002**).
- [11] S.N.Sharma; Effect of phosphate-solubilizing bacteria on efficiency of Mussorierockphosphate in rice (Oryza sativa), Wheat (Triticum aestivum) cropping system. Indian Journal of Agricultural Sciences, 73(9), 478-481 (2003).

- [12] S.Lalitha, K.Santhaguru; Improving soil physical properties and effect on tree legume seedlings growth under barren soil. Agricultural Science Research Journal, 2(3), 126-130 (2012).
- [13] M.Chalot, D.Blaudez, A.Brun; Ammonia: a candidate for nitrogen transfer at themycorrhizal interface. Trends in Plant Science, 11(6), 263-266 (2006).
- [14] M.M.Alguacil, F.Caravaca, A.Roldán; Changes in rhizosphere microbialactivity mediated by nativeor allochthonous AM fungi in the reafforestation of a Mediterranean degraded environment. Biol.Fertil.Soils, 41, 59–68 (2005).
- [15] Gil Bohrer, Varda Kagan-Zur, Nurit Roth-Bejerano, David Ward, Gilad Beck; Eleonora Bonifacio. Effects of different Kalahari-desert VA mycorrhizal communities on mineral acquisition and depletion from the soil by host plants. Journal of Arid Environments, 55, 193-208 (2003).

BioTechnology An Indian Journ