ISSN: 0974 - 7486

Volume 12 Issue 6



Materials Science An Indian Journal FUN Paper

MSAIJ, 12(6), 2015 [203-207]

Electrical properties of rare earth doped ALPO₄-zeolites

B.V.Suresh kumar*, H.R.Ravi, K.N.Prakash narasimha

Department of Studies in Earth Science, University of Mysore, Manasagangotri, Mysore-570006, (INDIA) E-mail: bvsureshkumar@yahoo.com

ABSTRACT

Frequency dependence of electrical properties like conductivity, dielectric constant, and loss factor (tan δ) of rare earth doped aluminophosphate zeolites are observed in the range of 10 kHz to 100 kHz. The dielectric properties of these materials have been studied with a view to modify the properties of zeolite systems for practical applications. The conduction mechanism includes a frequency dependant process as described to the motion of rare earths in the super cages of aluminophosphate zeolites. The electrical response of a normal dielectric can be described by its Capacitance (C), dielectric constant (ε) and loss factor (tan δ). The experimental result shows that dielectric constant decreased with the addition of various rare earths in the aluminophosphates zeolites. The value of dielectric constant decreased with the increasing frequency, which indicates that, the major contribution to the orientation polarization. The present paper reports and discusses the dielectric behaviour of such rare earth doped AIPO, -zeolites as a function of composition and frequency. © 2015 Trade Science Inc. - INDIA

INTRODUCTION

In recent years, metal complexes have become of great interest because of their electrical properties in industrial applications. Zeotypes and Zeolites form an important family of solids, which are known for their application as ion exchanger and gas separation materials. In addition, zeolites are becoming more popular owing to a new range of applications in technology. Their applications are aften intimately connected with the structure and composition. The characteristic open structure of zeolites results in high surface area in them. Different additives are usually added to Aluminophosphate Zeolites in order to modify and improve their electrical properties. Inorganic additives such as transition metal salts have considerable effect on the electrical properties of Aluminophosphate Zeolites. The synthesis of rare earth doped AlPO₄-zeolites and

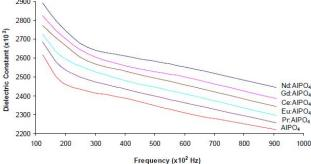
characterization using XRD, FTIR, positron annihilation, SEM and BET has been reported by Byrappa et al., (2007). However, the data related to the electrical properties of these rare earth doped AlPO₄zeolites were not reported earlier. The dielectric behaviour as a function of frequency was reported by Ravinder et al (2001). In the present paper properties like electrical conductivity (σ_{AC}), dielectric constant (ϵ) and the dielectric loss (ϵ ') were estimated with respect to frequency at room temperature for the rare earth doped AlPO₄-zeolites.

EXPERIMENTAL METHODS

Following steps are adopted in the synthesis of microporous aluminophasphate zeolites.

(a) Aluminophasphate gel were prepared first by neutralizing the pseudobohemit (AlOOH-98.35mmol) homogenously in water (50ml) and

Frequency	Dielectric Constants							
	Nd-AlPO ₄	Gd-AlPO ₄	Ce-AlPO ₄	Eu-AlPO ₄	Pr-AlPO ₄	AlPO ₄		
8028.565	289075	282495.8	277155.5	272531.5	268341.7	261612		
16836.18	277155.5	272292.7	268819.3	261156.2	255577	247696.8		
28868.21	265563	262306.7	258355.7	254187.7	248427.9	242356.4		
38346.68	260917.4	255577	252798.3	247696.8	243268.2	238405.5		
58039.39	254882.4	249542	245591	240728.3	235986.5	230742.3		
89288.03	244500	238405.5	234215.7	229591.7	225600	222000		



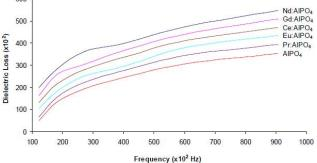


Figure 1: Variation in dielectric constant with respect to frequency for different rare earth doped AlPO₄-zeolites

- lites equimolar amount of dilute orthophosphoric acid (H₃PO₄-175mmol) was added with rigorous stirring. This is known as reactive gel.
- (b) The reactive gel obtained was aged for 3h over a hot water bath at 50°C.
- (c) Organic amine was added (dipropylamine 36.4mmol) was added to the reactive gel, which acts as a structure directing agent. This is refereed to as precursor gel.
- (d) The precursor gel is aged for 3h over a hot water bath 50°C.
- (e) At this stage, 9 milli mole (mmol) of rare earths nitrates either $Ce(NO_3)_3.6H_2O$ or $Pr(NO_3)_3.6H_2O$ or $Nd(NO_3)_3.6H_2O$ or Eu $(NO_3)_3.6H_2O$ or $Gd(NO_3)_3.6H_2O$ were added.
- (f) Final precursor gel was charged into 30mL capacity Teflon steel autoclave with 60% fill.

The hydrothermal runs were carried out for a period of 60 hours at 150°C in hot air oven. The runs were arrested by quenching the autoclaves in the cold water bath. The run products were carefully recovered and washed thoroughly using double distilled water and ultrasonicated to remove adhered organic amines and excess rare earths elements. Then

Figuure 2 : Variation in dielectric loss with respect to frequency for different rare earth doped AlPO₄-zeolites

the run products were dried in a dust proof environment at 40°C^[2]. The dielectric properties like dielectric constant, tan δ and electrical conductivity (σ_{AC}) of the samples were recorded using the LCR Bridge in the frequency range 10k Hz to 100 kHz. The dielectric constant (ϵ), dielectric loss (ϵ ') and conductivity has been calculated with the help of the formula $\epsilon_{=Cd/A}\epsilon_{0}$; $\epsilon'_{=}$ tan $\delta * \epsilon$; $\sigma_{AC} = 2\pi f * tan \delta *$ $\epsilon * \epsilon_{0}$, Where 'C' is the capacitance, 'A' is area of applied silver paste, 'd' is the thickness of the sample, ' ϵ_{0} ' is absolute permittivity, 'tan δ ' is the loss factor and 'f' is the frequency.

RESULTS AND DISCUSSION

Dielectric constant

The variations of dielectric constant are determined at frequency range between 10 kHz and 100 kHz with rare earth doped AlPO₄ zeolites (TABLE 1 and Figure 1). The value of dielectric constant decreases continuously with increasing frequency. The rare earth doped AlPO₄-zeolites have higher dielectric constants with that of AlPO₄-zeolite. This is because of the rigorous vibrations of electrons at higher

Full Paper



*							
Dielectric Loss							
Nd-AlPO ₄	Gd-AlPO ₄	Ce-AlPO ₄	Eu-AlPO ₄	Pr-AlPO ₄	AlPO ₄		
19821.75	16287.01	13125.38	10533.23	6821.752	4956.193		
28364.05	25948.64	21687.31	18152.57	15540.79	13498.49		
36356.5	30406.34	28187.31	25168.2	22237.16	19448.64		
40067.98	36925.98	33764.35	29668.82	27814.2	24829.31		
47510.57	44172.21	41187.31	38222.05	34510.57	30779.46		
54800	50800	47137.46	43500	39300	35237.16		
	19821.75 28364.05 36356.5 40067.98 47510.57	19821.7516287.0128364.0525948.6436356.530406.3440067.9836925.9847510.5744172.21	Nd-AIPO ₄ Gd-AIPO ₄ Ce-AIPO ₄ 19821.75 16287.01 13125.38 28364.05 25948.64 21687.31 36356.5 30406.34 28187.31 40067.98 36925.98 33764.35 47510.57 44172.21 41187.31	Nd-AIPO4Gd-AIPO4Ce-AIPO4Eu-AIPO419821.7516287.0113125.3810533.2328364.0525948.6421687.3118152.5736356.530406.3428187.3125168.240067.9836925.9833764.3529668.8247510.5744172.2141187.3138222.05	Nd-AIPO4Gd-AIPO4Ce-AIPO4Eu-AIPO4Pr-AIPO419821.7516287.0113125.3810533.236821.75228364.0525948.6421687.3118152.5715540.7936356.530406.3428187.3125168.222237.1640067.9836925.9833764.3529668.8227814.247510.5744172.2141187.3138222.0534510.57		

TABLE 2 : Dielectric loss of rare earth doped AlPO₄ zeolites Vs frequency

B.V.Suresh kumar et al.

frequencies. Iwauchi (1971) reported a strong correlation between the conduction mechanism and the dielectric behaviour starting with the conjecture that the mechanism of the polarization process which is similar to that of the conduction process^[18]. The electronic exchange in local displacements which determine the polarization behaviour of the rare earth doped zeolites ^[15]. The decrease of dielectric constant with increase of frequency as observed in the different dopent of rare earth nitrates is a normal dielectric behaviour. This was also observed by several other investigators^[3, 19, 24]. The dielectric behaviour in rare earths can be explained on the basis of the assumption that the mechanism of dielectric polarization is similar to that of conduction. Many scientists established a strong correlation between the conduction mechanism and dielectric constant of metals^[9, 18]. Figure 1 depict the dispersion in dielectric constant is analogous to Maxwell-Wagner interfacial polarization^[14, 10] in agreement with Koop's phenomenological theory^[12].

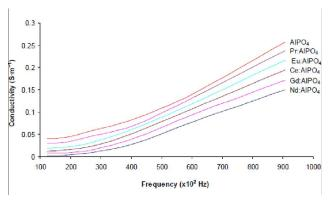
Dielectric loss

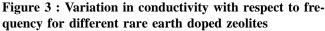
The variation of dielectric loss with frequency for different rare earth doped $AIPO_4$ -zeolites are shown in TABLE 2 and Figure 2. The dielectric loss increases with increasing frequency. A qualitative explanation can be given for the occurrence of the maximum in the dielectric loss vs. frequency curves in the case of dopent of rare earths. As pointed out by Iwauchi (1971), there is an agreeable correlation between the conduction mechanism and the dielectric behaviour. The probable conduction mechanism is considered as due to hopping of electrons between AI^{3+} and rare earths. As such, when the hopping frequency is nearly equal to that of the frequency of externally applied electric field, a maximum of loss may be observed.

Conductivity

Zeolites contain mobile cations, which are exchangeable and more weakly bonded to the adjacent atoms than the framework ions do and thus are more mobile^[5, 16, 1]. This may enhances the catalytic properties of zeolites are strongly influenced by the guest molecules and ions^[26, 11]. The electrical conductivity of zeolites is a function of the number of current carriers and their mobilities^[13, 8, 17]. Knowledge of the conduction mechanism may be useful in view of their potential in electrochemical applications^[21]. Moisture content in the pores of zeolites supports the ionic conductivity up to a temperature of 200°-375°C, depending on the type of rare earth doped. Above this the water is removed and the ionic conductivity is no longer dependent on the water absorbed^[25, 5, 7, 4]. Zeolites have poor conductivity unless quenched with fairly strong bases like ammonia and other amine derivatives^[22].

The variation of conductivity is determined for $AIPO_4$ doped rare earth (TABLE 3 and Figure 3).







Frequency	Conductivity						
	AlPO ₄	Pr-AlPO ₄	Eu-AlPO ₄	Ce-AlPO ₄	Gd-AlPO ₄	Nd-AlPO ₄	
13586.52	0.04062	0.02962	0.01958	0.01165	0.00897	0.00249	
21060.11	0.04369	0.03258	0.02159	1.51E-02	0.00858	0.00338	
27782.29	0.0586	0.04665	0.03224	0.0236	0.01566	0.00964	
41429.73	0.08366	0.06936	0.06199	0.05267	0.04035	0.02851	
64662.88	0.1428	0.13446	0.1214	0.10932	0.09636	0.07869	
91937.45	0.25709	0.237	0.216	0.194	0.172	0.14974	

The conductivity gradually increases as frequency increases. Variations in the conductivity with frequency show a good contrast with that of the dielectric constant and consistent with the variation in the dielectric relaxation. The conductivity for $AIPO_4$ -zeolite is more as compared with the rare earth doped $AIPO_4$ -zeolites.

CONCLUSIONS

Rare earth doped AlPO₄ zeolites have been synthesized using closed hydrothermal method and a qualitative explanation is given for the composition and frequency dependence of the dielectric constant, dielectric loss and conductivity. The electrical property of rare earth doped AlPO₄ varies by the addition of different rare earths. The Dielectric constant decreases, where as the conductivity increases with respect to frequency at room temperature. This is probably due to lattice parameter seems to be dependent of the type of doped rare earth ions. This means that the rare earth ions occupy either in the zeolitic pores or hoping of electron to A- sites, Al³⁺ ions to rare earths at the grain boundaries. This is due to the fact that the tetrahedral sites are small to be occupied by the large rare earth ions which have large ionic radius. The probability of occupancy of the octahedral sites by the rare earth ions will increase with decreasing the rare earth ionic radius. Based on the present study it is concluded that the rare earth doped AlPO zeolites have higher dielectrical constants and increase of dielectrical loss with increasing frequencies. Consequently the conductivity increases as frequency increases.

REFERENCES

- [1] D.W.Breck; Zeolites Molecular Sieves, Robert E. Kriege Pub., Malabar, 392-410 (1984).
- [2] K.Byrappa, B.V.Suresh Kumar, G.V.Narasimha Rao, M.S.Vijaya Kumar, C.Ranganathaia; Synthesis and Characterization of R³⁺: AlPO₄ (where R=Ce, Pr and Nd), Maerials Research Innovations, **11(3)**, 122-126 (**2007**).
- [3] Chandra Prakash, J.S.Bajal; Dielectric behaviour of tetravalent titanium-substituted Ni-Zn ferrites, J. Less. Common Metals, 107, 51 (1985).
- [4] Ertugrul Alime; Dielectric Behavior of the Catalyst Zeolite NaY, Turk J. Chem., **31**, 523-530 (**2007**).
- [5] M.E.Franke, U.Simon; Proton mobility in H-ZSM5 studied by impedance spectroscopy, Solid State Ionics, 118, 311-316 (1999).
- [6] M.E.Franke, U.Simon, F.Roessner, U.Ronald; Influence of spilt-over hydrogen on the electrical properties of H-ZSM-5, Applied Catalysis A: General, 202, 179-182 (2000).
- [7] A.A.Higazy, M.E.Kassem; Water-assisted and thermally-enhanced protonic conduction in HZSM-5, effect of gamma-irradiation on the electric properties, J. Phys. Chem. Solids, 53, 549-554 (1992).
- [8] B.Hanna, F.H.Khalil; Relation between the electric properties and the catalytic activity of some Egyptian clays, Surface Technology, 17, 61-68 (1982).
- [9] K.Iwauchi; Dielectric Properties of Fine Particles of Fe₃O₄ and Some Ferrites, Jpn. J. Appl. Phys., 10, 1520p (1971).
- [10] S.S.I.Jadhav, S.M.Patange, K.M.Jadhav; Dielectric behaviour study of nanocrystalline Co-Zn ferrite, Journal of Biomedical and Bioengineering, 1(1), 21-29 (2010).
- [11] I.M.Kalogeras, A.D.Vassilikou; Electrical Properties of Zeolitic Catalysts Diffus, Defect and Data A Diffus. Forum., 164, 1-36 (1998).

Materials Science An Indian Journal

207

- [12] C.G.Koops; On the Dispersion of Resistivity and Dielectric Constant of Some Semiconductors at Audio frequencies, Phys. Rev., 83, 121 (1951).
- [13] V.Krylov; Catalysis by Non-Metals, Academic Press, New York (1970).
- [14] J.C.Maxwell; Electricity and Magnetism, Vol. 1, Oxford Univ. Press, Oxford, Section, 328 (1954).
- [15] S.S.N.Murthy, V.R.K.Murthy, J.Sobhanadri; Anomalous dielectric behavior of some ferrites, J. Appl. Phys., 65, 2159 (1989).
- [16] T.Ohgushiand, S.Kataoka; Kinds of cations in NaZSM-5 Zeolite, Journal of Colloid and Interface Science, 148, 148-154 (1991).
- [17] N.Petranovic, D.Minic; Metal phases in zeolite matrix: Electric and electrochemical properties, Ceramics International, **22**, 317-320 (**1996**).
- [18] L.I.Rabinkin, Z.I.Novikova; Ferrites, Minsk, 146 (1960).
- [19] D.Ravinder, K.Vijaya Kumar; Dielectric behaviour of erbium substituted Mn–Zn ferrite, Bull. Mater. Sci., 24(5), 505–509 (2001)..
- [20] D.Ravinder; Effect of sintering temperature on the dielectric behaviour of lithium ferrite, Status Solidi (a), 139 K69 (1993).

- [21] M.Rehakova, A.Sopkova, M.Casciola, Z.Bastl; AC and DC conductivity study of natural zeolitic material of the clinoptilolite type and its iodine forms, Solid State Ionics, **66**, 189-194 (**1993**).
- [22] M.B.Sayed; A concurrent protonic-electronic conduction in dealuminated HY zeolite, J. Phys. Chem. Solids, 53, 1041-1048 (1992).
- [23] U.Simon, U.Flesch, W.Maunz, R.Muller, C.Plog; The effect of NH_3 on the ionic conductivity of dehydrated zeolites Na beta and H beta, Microporous and Mesoporous Materials, 21, 111-116 (1998).
- [24] S.Suresh, A.Ramanand, D.Jayaraman, S.M.Priya, R.Vasanthakumari, Synthesis, Structural and Dielectric Properties of Ferroelectric Dichloridoglycine Zinc Dihydrate Single Crystals, J. of Minerals and Materials Char. and Eng., 10, 4 (2011).
- [25] M.Urbiztondo, S.Irusta, R.Mallada, M.P.Pina, J.Santamaria; Evaluation of optical and dielectrical properties of the zeolites, Desalination, 200, 601-603 (2006).
- [26] Y.Wang, J.H.Zhu, J.M.Cao, Y.Chun, Q.H.Xu; Basic catalytic behavior of MgO directly dispersed on zeolites by microwave irradiation Microporous and Mesoporous Materials, 26, 175-184 (1998).

