ISSN : 0974 - 7435

Volume 10 Issue 24



BioTechnology

An Indian Journal

= FULL PAPER BTAIJ, 10(24), 2014 [16138-16151]

Attitude analysis in conflict resolution with application to a water conflict

Yu Jing^{1,2*}, Zhao Min^{1,2}

¹Business School, Hohai University, Nan Jing, Jiangsu, 211100, (CHINA) ²The Water Resources and Sustainable Development Center of Jiangsu Province, Nan Jing, 210098, (CHINA)

ABSTRACT

Decision makers' (DMs) attitude analysis is formally modeledunder the framework of the Graph Model for Conflict Resolution (GMCR) and subsequently applied to a water resource dispute to obtain more strategic insights on realistic courses of action to follow. More specifically, DMs' preferences and state transitions can be changed when DMs hold positive, negative or neutral attitudes towards themselves and/or others. Thus, the resolution or equilibrium of a conflict may be different under different attitudes. When carrying outan attitude analysis, firstly, a specified dispute is studied without considering DMs' attitudes; secondly, the attitude analysis under the framework of GMCR is executed. As demonstrated by the study of the water resource controversy, attitude analysis methodology can be readily applied to real-world conflict to gain an enhanced strategic understanding when DMs' attitudes are not discrete.

KEYWORDS

Attitude analysis; GMCR; Water resource; Equilibrium.

© Trade Science Inc.



INTRODUCTION

Strategic conflicts, arise in diverse contexts of human interaction, aredecision situations involving two or more decision makers (DMs) whose objectives may conflict or coincide. Some formal methodologies, such as game theory^[1], metagame analysis^[2], conflict analysis^[3,4], drama theory^[5], and the Graph Model for Conflict Resolution (GMCR)^[6,7], have been developed to facilitate the analysis of strategic conflicts and to advise on possible resolutions. Among these methodologies, GMCR, which needs only DMs' relative preference information, has been demonstrated to be a comprehensive, simple, and flexible methodology for systematically studying strategic conflicts.

Many scholars have improved and extended the basic GMCR approach. For instance, uncertain preference^[8,9], multilevel preference strength^[10,11], and fuzzy preference^[12,13] were introduced into GMCR to analyze the strategic effects of preference uncertainty. Other extensions of GMCR include coalition analysis^[14,15,16], sensitivity analysis^[17], and status quo analysis^[18]. Additional studies combine some of the above extensions, such as coalition analysis under uncertain preference^[19]. A decision support system called GMCR II for conveniently implementing GMCR is available^[20,21,22], while the next generation of the decision support system can be designed based upon a matrix interpretation of GMCR^[23].

Relative preferences for each DM over all feasible states is one of the most important inputs to the modeling step of the graph model. Since DMs' preferences are usually the subjective judgments of DMs, DMs' attitudes may have significant influence on DMs' preferences as well as the outcome of the conflict. Attitude was defined as "an enduring system of positive or negative evaluations, emotional feelings and pro and con action tendencies, with respect to social objects" by Krech et al.^[24]. Inohara et al.^[25,26]described three types of attitudes and defined stability concepts that take DMs' attitudes into account. Walker et al.^[27] studied the attitudes of coalition members. In fact, attitudes can be seen as an effective way of understanding how a DM will behave when he or she must take into account other DMs' preferences as well as his or her own preferences.

The objective of this research is to clearly demonstrate the direct connection between DMs'attitudes and their overall preferences through investigating a water reservoir capacity conflict. In Section 2, the structure of a Graph Model and formal definitions of attitudes with respect to various kinds of stability concepts, are provided. Next, in Section 3, the attitude analysis methodology is illustrated using an application of attitudes to a water reservoir capacity conflict. Finally, in Section 4, appropriate conclusions are drawn and direction for future work is given.

GMCR AND ATTITUDE ANALYSIS METHOD

A brief introduction of the structure of a graph model is given in the next subsection. Subsequently, the attitude analysis method is described.

The structure of a graph model

A graph model for a strategic conflict with crisp preference information is generally represented as $G = \langle N, S, D, \{ \succeq_i, \frown_i \}_{i \in N} \rangle$, where $N = \{1, 2, ..., i, ..., n - 1, n\}$ is a set of DMs, $S = \{s_1, ..., s_k, ..., s_t, ..., s_v, s_w\}$ indicates a set of feasible states, $D = \langle S, \{A_i\}_{i \in N} \rangle$ represents a set of directed graphs with node set S and oriented arcs $A_i \subseteq S \times S$; an arc in $D_i = \langle S, A_i \rangle$ represents a possible move in one step controlled by DM *i*. Thus, in each directed graph D_i , each node represents a feasible state, and an arc with orientation from one state to another indicates that DM *i* has a legal move from the initial state to the terminal state. Note that the legal move might or might not be reversible. A crisp preference describes a DM's relative preference for one state over another, which is expressed in terms of a pair of binary relations "is (strictly) preferred to," \succ , and "is indifferent to," \backsim . Therefore, $\{\succeq_i, \frown_i\}_{i \in N}$ or $\{\succeq_i\}_{i \in N}$ represents a set of preference relationships on S for each DM *i*.

Employing the graph model methodology to analyze a strategic conflict usually comprises two steps: first, conflict modeling, or specifying a graph with all the above mentioned elements, and second,

conducting stability analysis on the graph using stability concepts. Various types of movements among states and solution concepts for analyzing conflicts are defined as follows.

Definition 2 (Reachable list) : For $i \in N$ and state $s_k \in S$, DM i's reachable list from state s_k is the set $\{s_t \in S | (s_k, s_t) \in A_i\}$, denoted by $R_i(s_k) \subset S$.

Definition 3 (Unilateral Improvement (UI) list for a DM): For $i \in N$ and state $s_k \in S$, DM i's UI list from state s_k is the set $\{s_t \in R_i(s_k) | s_t \succ_i s_k\}$, denoted by $R_i^+(s_k) \subset S$.

Definition 5 (Reachable list of a coalition): For $H \subseteq N$ and $s_k \in S$, the reachable list of coalition H from state s_k is defined inductively as the set $R_H(s_k)$ that satisfies the two conditions: (i) if $i \in H$ and $s_t \in R_i(s_k)$, then $s_t \in R_H(s_k)$, and (ii) if $i \in H$ and $s_t \in R_H(s_k)$ and $s_w \in R_i(s_t)$, then $s_w \in R_H(s_k)$.

Definition 6 (Unilateral improvement list of a coalition): For $H \subseteq N$ and $s_k \in S$, the strictly unilateral improvement list of H from state s_k is defined inductively as the set $R_H^+(s_k)$ that satisfies the two conditions: (i) if $i \in H$ and $s_t \in R_i^+(s_k)$, then $s_t \in R_H^+(s_k)$, and (ii) if $i \in H$ and $s_t \in R_H^+(s_k)$ and $s_w \in R_i^+(s_t)$, then $s_w \in R_H^+(s_k)$.

Definition 7 (Set of less or equally preferred states):For $i \in N$ and state $s_k \in S$, the set of all states that are less preferred or equally preferredtostates_kbyDMiis $\varphi_i^{\approx}(s_k) = \{s_t \in S | s_k \gtrsim_i s_t\}$.

Definition 4 (Nash stability (Nash)): For $i \in N$, state $s_k \in S$ is Nash stable for DM i, denoted by $s_k \in S_i^{Nash}$, if and only if $R_i^+(s_k) = \varphi$.

Definition 8 (General metarationality (GMR)): For $i \in N$, state $s_k \in S$ is general metarational for DM i, denoted by $s_k \in S_i^{GMR}$, if and only iffor all $s_t \in R_i^+(s_k)$, $R_{N\setminus i}(s_t) \cap \varphi_i^{\simeq}(s_k) \neq \varphi$.

Definition 9 (Symmetric metarationality (SMR)): For $i \in N$, state $s_k \in S$ is symmetric metarational for DM i, denoted by $s_k \in S_i^{SMR}$, if and only iffor $alls_t \in R_i^+(s_k)$, there exists $s_v \in R_{N\setminus i}(s_t) \cap \varphi_i^{\cong}(s_k)$ such that $s_w \in \varphi_i^{\cong}(s_k)$ for all $s_w \in R_i(s_v)$.

Definition 10 (Sequential stability (SEQ)): For $i \in N$, state $s_k \in S$ is sequentially stable for DM i, denoted by $s_k \in S_i^{SEQ}$, if and only if for all $s_t \in R_i^+(s_k)$, $R_{N\setminus\{i\}}^+(s_t) \cap \varphi_i^{\cong}(s_k) \neq \varphi$.

Attitudes and relational stability concepts

Following the framework in^[25], three types of attitudes, positive, negative, and neutral attitudes, are considered in this paper. Moreover, the positive, negative, and neutral attitudes of a DM toward others derive "altruistic", "sadistic", and "apathetic" behaviors, respectively, and those toward her/himself derive "selfish", "masochistic", and "selfless" behaviors, respectively. TABLE 1 shows these assumptions on the relationships between attitudes and DMs' behavior.

Trmes	Attitudes					
Types	Toward others	Toward her/himself				
Positive	altruistic	selfish				
Negative	sadistic	masochistic				
Neutral	apathetic	selfless				

TABLE 1: Relationships between attitudes and behaviors

Developed in^[25] and further explained in^[26], the attitudes analysis within the framework of GMCR allows DMs or conflict analysts to determine the impact on a conflict outcome that may arise when a DM takes other DMs' preferences into account. The following definition provides a formal structure for this concept.

(a) Attitude-based preferences

Definition 1 (Attitudes): For $i \in N$, the attitude of DM iis $e_i = (e_{ij})_{j \in N}$, where $e_{ij} \in \{+, 0, -\}$ for $j \in N$. e_{ij} is named the attitude of DM i to DM j.

TABLE 2 displays how attitudes held by each DM can be stored in a matrix, where an entry in row 1 and column 2 contains an element e_{ij} which represents the attitudes of DM *i* to DM *j*.

TABLE 2: DMs' attitudes

DM	DM i	DM j
DM i	e _{ii}	e _{ij}
DM j	e_{ji}	e_{jj}

A list $e = (e_i)_{i \in N}$ of attitudes e_i of DM *i* for each $i \in N$, is said to be totally positive, if and only if $e_{ij} = +$ for all $i, j \in N$ (see Figure 1). Similarly, $e = (e_i)_{i \in N}$ is said to be totally negative, if and only if $e_{ij} = -$ for all $i, j \in N$ (see Figure 2). $e = (e_i)_{i \in N}$ is said to be discrete, if and only if $e_{ij} = +$ forall $i \in N$ and $e_{ij} = +$ forall $i, j \in N$ such that $i \neq j$ (see Figure 3), and is said to be totally neutral, if and only if $e_{ij} = 0$ for all $i, j \in N$ (see Figure 4).

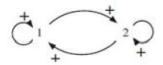


Figure 1: Totally positive attitudes for DM1 and DM2

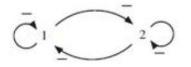


Figure 2 Totally negative attitudes for DM1 and DM2

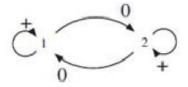


Figure 3: Discrete attitudes for DM1 and DM2



Figure 4: Totally neutral attitudes for DM1 and DM2

Definition 2 (Devoting Preference (DP) on S): For $i, j \in N$, the devoting preference of DM ito DM j, denoted by DP_{ij} , is defined as for $s_k, s_t \in S$, $s_k DP_{ij}s_t$ if and only if $s_k \gtrsim_j s_t$.

Definition 3 (Aggressive Preference (AP) on S): For i, $j \in N$, the aggressive preference of DM i to DM j, denoted by AP_{ij} , is defined as for s_k , $s_t \in S$, $s_k AP_{ij}s_t$ if and only if $s_t \gtrsim_j s_k$.

Definition 4 (Relational Preference (RP) on S):For $i, j \in N$, the relational preference RP (e)_{ij} of DM i to DM jat e is defined as follows:

$$RP(e)_{ij} = \begin{cases} DP_{ij} \ if \ e_{ij} = + \\ AP_{ij} \ if \ e_{ij} = - \\ I_{ij} \ if \ e_{ij} = 0 \end{cases}$$

where I_{ij} denotes that DM i is indifferent with respect to DM j's preference and, hence, $s_k I_{ij} s_t$ means that DM i's preferences between state s_k and s_t is not influenced by DM j's preference.

Here, the types of preferences are matched with the three different attitudes. If DM i has a positive or negative attitude towards DM j, DM i will have a devoting or aggressive preference with respect to DM j, respectively. Thus, a DM behaves according to his or her attitudes.

Definition 9 (Totally Relational Preference (TRP) on S): The totally relational preference of DM i at e, denoted by TRP(e)_i, is defined as for $s_k, s_t \in S, s_k TRP(e)_i s_t$ if and only if $s_k RP(e)_{ij} s_t$ for all $j \in N$.

A state satisfies a total relational preference for the situation in which it is a relational preference for DM i according to the attitudes of DM i towards all of the DMs in the conflict. Thus, if a state s_k is a relational preference by DM i to states_t with respect to himself and DM j, and there are only the two DMs in the conflict, then state s_k is a total relational preference by DM i relative to state s_t .

Definition 10 (Totally Relational Reply (TRR) List): The totally relational reply list of DM iatefroms_k \in Sis defined as the set {s_t \in R_i(s_k) \cup {s}|s_kTRP(e)_is_t}, denoted by TRR(e)_i(s_k).

Definition 11 (Totally Relational Reply List of Coalition): The totally relational reply list of coalition $H \subseteq \text{Natefroms}_k \in \text{Sis}$ defined inductively, under the restriction in which a DM can only move once at a time, as the set $\text{TRR}(e)_H(s_k)$ that satisfies the next two conditions: (i) if $i \in H$ and $s_t \in \text{TRR}(e)_i(s_k)$, then $s_t \in \text{TRR}(e)_H(s_k)$, and (ii) if $i \in H$ and $s_t \in \text{TRR}(e)_H(s_k)$ and $s_w \in \text{TRR}(e)_H(s_t)$, then $s_w \in \text{TRR}(e)_H(s_k)$.

Definition 12(Relational less preferred or equally preferred states): For $i \in H$ and $s_k, s_t \in S$, the set of allstates that are relationally less preferred or equally preferred to state s_k by DM i (under attitudee) is $R\varphi^{\simeq}(e)_i s_k = \{s_t \in S | s_t = s_k \text{ or } NE(s_t TRP(e)_i s_k)\}$, where NE denotes "not".

(b) Attitude-based stability concepts

Employing the above definitions which lay out the framework of relational moves and preferences, relational solution concepts when attitudes are taken into account can now be defined as follows.

Definition 19 (Relational Nash stability (RNash)): For $i \in N$, state $s_k \in S$ is relational Nash stable at e for DM i, denoted by $s_k \in S_i^{RNash(e)}$, if and only if $TRR(e)_i(s_k) = \{s_k\}$.

Definition 20 (Relational general metarationality (RGMR)):For $i \in N$, state $s_k \in S$ is relational general metarationality at e for DM i, denoted by $s_k \in S_i^{RGMR(e)}$, if and only if for all $s_t \in TRR(e)_i(s_k) \setminus \{s_k\}, R_{N \setminus \{i\}}(s_t) \cap R\varphi^{\approx}(e)_i s_k \neq \varphi$.

Definition 21 (Relational symmetric metarationality (RSMR)):For $i \in N$, state $s_k \in S$ is relational symmetric metarationality at e for DM i, denoted by $s_k \in S_i^{RSMR(e)}$, if and only iffor all $s_t \in TRR(e)_i(s_k) \setminus \{s_k\}$, there exists $s_v \in R_{N \setminus \{i\}}(s_t) \cap R\varphi^{\approx}(e)_i s_k$, such that $s_w \in R\varphi^{\approx}(e)_i s_k$ for all $s_w \in R_i(s_v)$.

Definition 22 (Relational sequential stability (RSEQ)):For $i \in N$, state $s_k \in S$ is relational general metarationality at e for DM i, denoted by $s_k \in S_i^{RGMR(e)}$, if and only iffor all $s_t \in TRR(e)_i(s_k) \setminus \{s_k\}$, $TRR(e)_{N \setminus \{i\}}(s_t) \cap R\phi^{\approx}(e)_i s_k \neq \phi$.

APPLICATION TO A WATER RESERVOIR CAPACITY CONFLICT

The construction of large multi-purpose reservoirs usually involve many parties, and those parties often have dispute on the capacity of reservoir, because each party has his/her own proposal or

strategy which is beneficial for himself/herself but is not always favored by other parties. This kind of conservations can be properly modeled and analyzed using GMCR to calculate or predict the resolution which might be accepted by all parties.

The conflict about the capacity of a large reservoir was studied using F-H methodology in^[28]. A reservoir going to be constructed will lead to many kinds of benefits such as power generation, flood control, shipping and so on. But it also needs investment, and the upstream area might bare flood losses. The upstream and the downstream of the reservoir is province A and province B, respectively. Province A prefers to set a small flood control capacity for the reservoir to reduce flood damage, while province B is willing to set a large flood control capacity in order to get more benefits like flood control benefit. Thus, there is a dispute between province A and province B.GMCR method is employed to analyze the conflict in this paper. GMCR is developed based on F-H conflict analysis method, but it is much more mature, intuitive, and convenient than F-H method.

Conflict modelling

Following the procedure of GMCR^[7], the conflict mentioned above is modeled in terms of DMs, each DM's options or courses of action, feasible states and each DM's preferences or ranking of states that could occur in this dispute. The option form notation put forward by Howard^[2] is used for recording the conflict model.

(a) Decision makers and options

Two DMs are involved in the conflict: province A (DM_1) and province B (DM_2) . Province A possesses two options: A₁—Build the reservoir and leave no more than 1 billion m³ of flood control capacity; A₂—Built the reservoir and set up 2 billion m³ of flood control capacity without any economic compensation on temporary flooding. Province B holds three courses of action: B₁—Build the reservoir and set not less than 2 billion m³ of flood control capacity through increasing the investment to give province A certain amount of compensation; B₂—Reinforce the embankments; B₃—Set up flood detention zone.

(b) Feasible states

From a logical point of view, the conflict between two DMs, with a total of five options will produce $2^5 = 32$ states. However, some states are infeasible in reality. For instance, province A can not choose two options at the same time; province B will at least select one option in order to control flood. Finally, ten feasible states remain after all infeasible ones being removed, as shown in TABLE 3. The left column in the table lists the two DMs while the second column contains the options controlled by each DM. Each of the ten columns on the right hand side in TABLE 3 represents a feasible state, or option combination: "Y" means the option is selected by the DM controlling it; and "N" indicates that it is not taken. All option combinations not shown are infeasible. In state s_1 , for example, DM 1 has selected option A_2 , and DM 2 has taken option B_1 .

TABLE 3: DMs, options and feasible states of the reservoir capacity conflict

DMs	Options	<i>s</i> ₁	<i>s</i> ₂	s ₃	<i>s</i> ₄	s ₅	s ₆	s ₇	s ₈	S 9	<i>s</i> ₁₀
DM1	A_1	Ν	Ν	Y	Ν	Ν	Y	Ν	Ν	Y	Ν
DMI	A_2	Y	Ν	Ν	Y	Ν	Ν	Y	Ν	Ν	Y
	B_1	Y	Ν	Ν	Y	Ν	Ν	Y	Ν	Ν	Y
DM2	B_2	Ν	Y	Y	Y	Ν	Ν	Ν	Y	Y	Y
	B_3	Ν	Ν	Ν	Ν	Y	Y	Y	Y	Y	Y

(c) Graph model

Figure 5 displays the integrated graph model of the reservoir capacity conflict for which the moves controlled by a given DM are indicated by the type of line that is drawn. The circles represent the feasible states. The directed arcs represent the transitions between states under the control of the

corresponding DM. The arc tails represent the initial states, and the arrowheads represent the reachable states moved from the initial states. Notice that DM 1, for example, can cause the conflict to move from state 2 to state 3 by changing its option selection from no option to option A_1 , as indicated in states 2 and 3 in TABLE 6 for which the option selections of the DM 2 remain fixed.

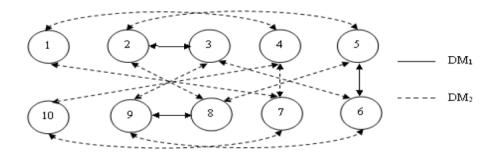


Figure 5: The Integrated graph model of the reservoir capacity conflict

(d) Preferences Information

Overcoming the difficulty for DM to order all states from most preferred to least preferred directly, as well as considering the fuzziness of DMs' judgments, literature^[28] presented the preferences of DM 1 and DM 2 as shown in TABLE 4 based on their fuzzy preference information. See^[28] fro more details.

TABLE 4: Fuzzy preferences result

DMs	Preferences				
DM1	$s_3 \succ s_6 \succ s_9 \succ s_4 \succ s_1 \succ s_7 \succ s_{10} \succ s_5 \succ s_8 \succ s_2$				
DM2	$s_1 \succ s_3 \succ s_6 \succ s_9 \succ s_2 \succ s_5 \succ s_4 \succ s_7 \succ s_8 \succ s_{10}$				

Regular stability analysiss

TABLE 5 shows each DM's preference information $>_i s$, unilateral transferstates $R_i(s)$ and unilateral improvement states $R_i^+(s)$, where"—" indicates no state. In TABLE 5, " $>_i s$ "represents the states which are superior to the current states for DM *i*, which can be obtained by the preference information in TABLE 4. $R_1^+(s)$ (the fourth column) is the intersection of $>_1 s$ (the second column) and $R_1(s)$ (the third column); $R_2^+(s)$ (the seventh column) is the intersection of $>_2 s$ (the fifth column) and $R_2(s)$ (the sixth column).

 TABLE 5: Preference and unilateral moves and improvements

S	$\succ_1 s$	$R_1(s)$	$R_{1}^{+}(s)$	$\succ_2 s$	$R_2(s)$	$R_{2}^{+}(s)$
<i>s</i> ₁	S_3, S_4, S_6, S_9	_	_	_	S_4, S_7	—
<i>s</i> ₂	$S_1, S_3, S_4, S_5, S_6, S_7, S_8, S_9, S_{10}$	<i>s</i> ₃	<i>S</i> ₃	S_1, S_3, S_6, S_9	s_{5}, s_{8}	—
S_3	—	<i>s</i> ₂	—	<i>S</i> ₁	<i>S</i> ₆ , <i>S</i> ₉	—
S_4	<i>S</i> ₃ , <i>S</i> ₆ , <i>S</i> ₉	—	—	$S_1, S_2, S_3, S_5, S_6, S_9$	S_1, S_7, S_{10}	S_1
S_5	$S_1, S_3, S_4, S_6, S_7, S_9, S_{10}$	<i>s</i> ₆	<i>s</i> ₆	S_1, S_2, S_3, S_6, S_9	<i>s</i> ₂ , <i>s</i> ₈	<i>S</i> ₂
S_6	<i>S</i> ₃	S_5	—	<i>s</i> ₁ , <i>s</i> ₃	<i>S</i> ₃ , <i>S</i> ₉	<i>S</i> ₃
S_7	S_1, S_3, S_4, S_6, S_9	—	—	$S_1, S_2, S_3, S_4, S_5, S_6, S_9$	s_1, s_4, s_{10}	s_1, s_4
S_8	$S_1, S_3, S_4, S_5, S_6, S_7, S_9, S_{10}$	S9	<i>S</i> 9	$S_1, S_2, S_3, S_4, S_5, S_6, S_7, S_9$	S_2, S_5	s_2, s_5
S_9	<i>S</i> ₃ , <i>S</i> ₆	s ₈	—	<i>s</i> ₁ , <i>s</i> ₃ , <i>s</i> ₆	<i>s</i> ₃ , <i>s</i> ₆	s_3, s_6
S_{10}	$S_1, S_3, S_4, S_6, S_7, S_9$	—	_	$S_1, S_2, S_3, S_4, S_5, S_6, S_7, S_8, S_9$	S_4, S_7	S_4, S_7

Based on TABLE 5, the stability analysis of the conflict can be carried out by employing the four stability concepts (Nash, GMR, SMR, SEQ), with the results as shown in TABLE 6.

In TABLE 6, " Δ " indicates that under a certain stability definition, a state is a stable state for a particular DM, while " \bullet " indicates that under a certain stability definition, a state is a stable state for allDMs. A state is a stable state for a DM, if and only if under a particular stability concept, the DM is not willing to transfer to any other state from the current state. If a state is a stable state for all DMs, then the state constitutes a solution or equilibrium of the conflict. From TABLE 6, one can see that state s_1 (DM 1selectsoption A₂, DM 2 takes B₁) and state s_3 (DM 1chooses A₁, DM 2 takes B₂) are strongly stable states (strong stability refers to a stable state which is stable for all DMs under all the four stability concepts), states s_6 and s_9 are weakly stable states (only satisfy GMR and SMR stability).

States		RNash			RGMR			RSMR			RSEQ	
States	DM1	DM2	RE									
<i>S</i> ₁	Δ	Δ	٠	Δ	Δ	•	Δ	Δ	٠	Δ	Δ	٠
<i>S</i> ₂		Δ			Δ			Δ			Δ	
<i>S</i> ₃	Δ	Δ	•									
S_4	Δ			Δ			Δ			Δ		
S_5												
s ₆	Δ			Δ	Δ	٠	Δ	Δ	•	Δ		
S_7	Δ			Δ			Δ			Δ		
S ₈												
S9	Δ			Δ	Δ	•	Δ	Δ	•	Δ		
<i>S</i> ₁₀	Δ			Δ			Δ			Δ		

TABLE 6: Stability analysis results

Attitude analysis

DMs' attitudesmay have significant impacts on the preference information as well as therevolution of a conflict. Therefore, in order to get a better understanding of the reservoir capacity conflict, further attitude analysis within the framework of GMCRis needed.

Generally, mostDMs in reality are selfish toward him/herself, but not nessecerrily sadistic toward others. This discrete attitude is suitable for the DMs in the reservior capacity conflict as well, where both DM1 and DM2 hold positive attitude toward him/herself and neutral attitude toward others, as shown in TABLE 7. When taking DMs' attitudes into account within the framework of GMCR, the aforementioned relational stability concepts (RNash, RGMR, RSMR, RSEQ) are employed to carry out stability analysis after caculating DMs' relational preference information and relational unilateral moves according to DMs' attitudes.

DM	DM1	DM2
DM1	$e_{11} = +$	$e_{12} = 0$
DM2	$e_{21} = 0$	$e_{22} = +$

When considering DMs' attitudes, DMs will takeboth their owns'and others' preference information into account. TABLE 8 shows DMs' relational preference information and unilateral moveswhen all DMs hold discrete attitudes. From TABLE 8, one can see that $TRP_1(s)$ and $TRP_2(s)$ in TABLE 8 are equal to $>_1 s$ and $>_2 sin$ TABLE 5, respectively. $TRR_1(s)$ and $TRR_2(s)$ in TABLE 8 are equal to $R_1^+(s)$ and $R_2^+(s)$ in TABLE 5, respectively. Which means that the relational preference information underdiscrete attitude is the same with the preference information without considering DMs' attitudes, and the relational unilateral moves underdiscrete attitude are not different from the unilateral improvements in the general conflict model. Therefore, it is not simply a coincidence to find that the stability analysis results when considering DMs' discrete attitudes and when not considering DM's attitude are indifferent—still states s_1 and s_3 are the equilibia. Which also demonstrates that discrete attitudes are assumed in the general graph model.

е	$e_{11} = +, e_{12} = 0$	$e_{22} = +, e_{21} = 0$		
S	$TRP_1(s)$	$TRR_1(s)$	$TRP_2(s)$	$TRR_2(s)$
S_1	S_3, S_4, S_6, S_9	_	_	_
<i>s</i> ₂	$S_1, S_3, S_4, S_5, S_6, S_7, S_8, S_9, S_{10}$	<i>S</i> ₃	S_1, S_3, S_6, S_9	—
<i>S</i> ₃	—	_	<i>S</i> ₁	_
S_4	<i>S</i> ₃ , <i>S</i> ₆ , <i>S</i> ₉	—	$S_1, S_2, S_3, S_5, S_6, S_9$	<i>S</i> ₁
S_5	$S_1, S_3, S_4, S_6, S_7, S_9, S_{10}$	s ₆	S_1, S_2, S_3, S_6, S_9	<i>S</i> ₂
<i>s</i> ₆	<i>S</i> ₃	_	<i>S</i> ₁ , <i>S</i> ₃	<i>S</i> ₃
<i>S</i> ₇	S_1, S_3, S_4, S_6, S_9	—	$S_1, S_2, S_3, S_4, S_5, S_6, S_9$	S_1, S_4
<i>S</i> ₈	$S_1, S_3, S_4, S_5, S_6, S_7, S_9, S_{10}$	<i>S</i> 9	$S_1, S_2, S_3, S_4, S_5, S_6, S_7, S_9$	S_2, S_5
S9	<i>S</i> ₃ , <i>S</i> ₆	—	s_1, s_3, s_6	<i>s</i> ₃ , <i>s</i> ₆
S_{10}	$S_1, S_3, S_4, S_6, S_7, S_9$	—	$S_1, S_2, S_3, S_4, S_5, S_6, S_7, S_8, S_9$	S_4, S_7

TABLE 8: Relational preference and relational moves

In order to analyze DMs' different attitudes mayhave significant influences onDMs' preference information and the conflict analysis results, attitude analysis when DMs have totally positive attitudes (see TABLE 9), totally negative attitudes (see TABLE 10), totally neutral attitudes (see TABLE 11), and positive attitudes towards themselves and negative attitudes toward others (see TABLE 12) are conducted respectively.

TABLE 9: DMs' totally positive attitudes

DM	DM1	DM2
DM1	$e_{11} = +$	$e_{12} = +$
DM2	$e_{21} = +$	$e_{22} = +$

TABLE 10: DMs' totally negative attitudes

DM	DM1	DM2
DM1	$e_{11} = -$	$e_{12} = -$
DM2	$e_{21} = -$	$e_{22} = -$

TABLE 11: DMs' totally neutral attitudes

DM	DM1	DM2
DM1	$e_{11} = 0$	$e_{12} = 0$
DM2	$e_{21} = 0$	$e_{22} = 0$

TABLE 12: DMs' positive and negative attitudes

DM	DM1	DM2
DM1	$e_{11} = +$	$e_{12} = -$
DM2	$e_{21} = -$	$e_{22} = +$

When all DMs' attitudes are totally positive, DMs'totally relational preferences and totally relational reply information are as shown in TABLE 13. As can be seen from TABLE 13, two DMs have

equaltotally relational preference $(TRP_1(s) = TRP_2(s))$, which is the intersection between $>_1$ sand $>_2 s$. $TRR_1(s)$ is the intersection of $TRP_1(s)$ and $R_1(s)$; $TRR_2(s)$ is the intersection of $TRP_2(s)$ and $R_2(s)$. By performing stability calculations, the stability analysis results are as shown in Table X. Besides states s_1 and s_3 , s_4 (DM 1selectsoption A₂, DM 2choosesoptions B₁and B₂ together) becomes a possible equilibrium as well. Which shows that when both DMs hold a positive, cooperative attitude in the negotiation, the conflictwill be more likely to be solved effectively.

е	$e_{11} = +, e_{12} = -$	+	$e_{22} = +, e_{21} =$	+
S	$TRP_1(s)$	$TRR_1(s)$	$TRP_2(s)$	$TRR_2(s)$
<i>S</i> ₁	_	_	_	_
<i>s</i> ₂	<i>S</i> ₁ , <i>S</i> ₃ , <i>S</i> ₆ , <i>S</i> ₉	<i>S</i> ₃	<i>s</i> ₁ , <i>s</i> ₃ , <i>s</i> ₆ , <i>s</i> ₉	_
<i>s</i> ₃	—	—	—	_
S_4	<i>S</i> ₃ , <i>S</i> ₆ , <i>S</i> ₉	—	<i>S</i> ₃ , <i>S</i> ₆ , <i>S</i> ₉	—
S_5	<i>S</i> ₁ , <i>S</i> ₃ , <i>S</i> ₆ , <i>S</i> ₉	s ₆	<i>S</i> ₁ , <i>S</i> ₃ , <i>S</i> ₆ , <i>S</i> ₉	—
<i>s</i> ₆	<i>S</i> ₃	—	<i>S</i> ₃	<i>S</i> ₃
<i>S</i> ₇	S_1, S_3, S_4, S_6, S_9	—	S_1, S_3, S_4, S_6, S_9	S_1, S_4
<i>s</i> ₈	$S_1, S_3, S_4, S_5, S_6, S_7, S_9$	<i>S</i> ₉	$S_1, S_3, S_4, S_5, S_6, S_7, S_9$	<i>S</i> ₅
<i>S</i> 9	<i>s</i> ₃ , <i>s</i> ₆	—	<i>s</i> ₃ , <i>s</i> ₆	<i>s</i> ₃ , <i>s</i> ₆
s_{10}	$S_1, S_3, S_4, S_6, S_7, S_9$	_	$S_1, S_3, S_4, S_6, S_7, S_9$	S_4, S_7

TABLE 13: Relational preference and relational moves

When all DMs' attitudes are totally negative, DMs'totally relational preferences and totally relational reply information are as shown in TABLE 14. As can be seen from TABLE 14, two DMs have equaltotally relational preference $(TRP_1(s) = TRP_2(s))$ as well, but it is the complementary set ofboth \succ_1 sand $\succ_2 s$. $TRR_1(s)$ is the intersection of $TRP_1(s)$ and $R_1(s)$; $TRR_2(s)$ is the intersection of $TRP_2(s)$ and $R_2(s)$. The stability analysis results are as shown in Table X as well. One can see that the equilibia are states s_2 (No optionis selected by DM 1, DM 2takesoption B₂), s_8 (No optionis selected by DM 1, DM 2takesoption B₂), s_8 (No optionis B₁, B₂, and B₃ together). Which shows that when both DMs hold a negative, uncooperative attitude in the negotiation, the conflictwill develop more likely towards the bad directions.

TABLE 14: Relational preference and relational moves

e	$e_{11} = -, e_{12} = -$		$e_{22} = -, e_{21} = -$			
<u>s</u>	$TRP_1(s)$	$TRR_1(s)$	$TRP_2(s)$	$TRR_2(s)$		
S_1	$S_2, S_5, S_7, S_8, S_{10}$	_	$S_2, S_5, S_7, S_8, S_{10}$	<i>S</i> ₇		
<i>s</i> ₂	—	_	—	—		
<i>S</i> ₃	$S_2, S_4, S_5, S_6, S_7, S_8, S_9, S_{10}$	<i>s</i> ₂	$S_2, S_4, S_5, S_6, S_7, S_8, S_9, S_{10}$	<i>S</i> ₆ , <i>S</i> ₉		
S_4	S_7, S_8, S_{10}	—	S_7, S_8, S_{10}	S_7, S_{10}		
S_5	<i>S</i> ₈	_	<i>S</i> ₈	S ₈		
<i>s</i> ₆	$S_2, S_4, S_5, S_7, S_8, S_9, S_{10}$	<i>s</i> ₅	$S_2, S_4, S_5, S_7, S_8, S_9, S_{10}$	<i>S</i> ₃ , <i>S</i> ₉		
S_7	<i>S</i> ₈ , <i>S</i> ₁₀	_	<i>S</i> ₈ , <i>S</i> ₁₀	<i>s</i> ₁₀		
<i>S</i> ₈	—	_	—	_		
S ₉	$S_2, S_4, S_5, S_7, S_8, S_{10}$	S ₈	$S_2, S_4, S_5, S_7, S_8, S_{10}$	_		
S_{10}	_	_	_	—		

When all DMs' attitudes are totally neutral, DMs'totally relational preferences and totally relational reply information are as shown in TABLE 15. As both DMs are indifferent to their own

utilities as well as their adversaries', both of them have equal preferences over all states. And as a result, they have equaltotally relational preference $(TRP_1(s) = TRP_2(s))$ which is the complementary set of *s*. From the stability analysis results as shown in Table X, one can see that no equilibrium state exists. This result shows that DMs' sufficient preferences information is vital and necessary inputs to run stability analysis.

e	$e_{11} = 0, e_{12} = 0$		$e_{22} = 0, e_{21} = 0$				
S	$TRP_1(s)$	$TRR_1(s)$	$TRP_2(s)$	$TRR_2(s)$			
S_1	$S_2, S_3, S_4, S_5, S_6, S_7, S_8, S_9, S_{10}$	_	$S_2, S_3, S_4, S_5, S_6, S_7, S_8, S_9, S_{10}$	S_4, S_7			
<i>s</i> ₂	$S_1, S_3, S_4, S_5, S_6, S_7, S_8, S_9, S_{10}$	s ₃	$S_1, S_3, S_4, S_5, S_6, S_7, S_8, S_9, S_{10}$	S_5, S_8			
<i>S</i> ₃	$S_1, S_2, S_4, S_5, S_6, S_7, S_8, S_9, S_{10}$	<i>S</i> ₂	$S_1, S_2, S_4, S_5, S_6, S_7, S_8, S_9, S_{10}$	<i>S</i> ₆ , <i>S</i> ₉			
S_4	$S_1, S_2, S_3, S_5, S_6, S_7, S_8, S_9, S_{10}$	—	$S_1, S_2, S_3, S_5, S_6, S_7, S_8, S_9, S_{10}$	S_1, S_7, S_{10}			
S_5	$S_1, S_2, S_3, S_4, S_6, S_7, S_8, S_9, S_{10}$	s ₆	$S_1, S_2, S_3, S_4, S_6, S_7, S_8, S_9, S_{10}$	s_2, s_8			
<i>s</i> ₆	$S_1, S_2, S_3, S_4, S_5, S_7, S_8, S_9, S_{10}$	<i>S</i> ₅	$S_1, S_2, S_3, S_4, S_5, S_7, S_8, S_9, S_{10}$	<i>S</i> ₃ , <i>S</i> ₉			
S_7	$S_1, S_2, S_3, S_4, S_5, S_6, S_8, S_9, S_{10}$	_	$S_1, S_2, S_3, S_4, S_5, S_6, S_8, S_9, S_{10}$	S_1, S_4, S_{10}			
<i>S</i> ₈	$S_1, S_2, S_3, S_4, S_5, S_6, S_7, S_9, S_{10}$	S9	$S_1, S_2, S_3, S_4, S_5, S_6, S_7, S_9, S_{10}$	S_2, S_5			
S ₉	$S_1, S_2, S_3, S_4, S_5, S_6, S_7, S_8, S_{10}$	s ₈	$S_1, S_2, S_3, S_4, S_5, S_6, S_7, S_8, S_{10}$	<i>s</i> ₃ , <i>s</i> ₆			
<i>s</i> ₁₀	$S_1, S_2, S_3, S_4, S_5, S_6, S_7, S_8, S_9$	_	$S_1, S_2, S_3, S_4, S_5, S_6, S_7, S_8, S_9$	S_4, S_7			

 TABLE 15: Relational preference and relational moves

When all DMs' attitudes are positive toward themselves but negative toward others, DMs' totally relational preferences and totally relational reply information are as shown in TABLE 16. For instance, taking both DMs' preferences information into account, DM 1 can arrive at his Tatal Relational Preferences $TRP_1(s)$ by choosing states that are more preferred for himself and less preferred for DM 2, so does DM 2. As can be seen from Table X, there exist seven equilibrium states: s_1 , s_2 , s_3 , s_6 , s_7 , s_9 , and s_{10} . With too many equilibrium states might not be a good thing, because both good and bad resolution states exist among those seven states, which will definitely decrease the probability of reaching the good ones.

e	$e_{11} = +, e_{12}$	$e_{22} = +, e_{21} = -$			
\$	$TRP_1(s)$	$TRR_1(s)$	$TRP_2(s)$	$TRR_2(s)$	
S_1	S_3, S_4, S_6, S_9	—	—	—	
S_2	$s_4, s_5, s_7, s_8, s_{10}$	—	—	—	
S_3	_	—	<i>S</i> ₁	—	
S_4	—	—	s_1, s_2, s_5	<i>s</i> ₁	
S_5	S_4, S_7, S_{10}	—	<i>S</i> ₂	<i>s</i> ₂	
S_6	—	—	<i>S</i> ₁	—	
S_7	—	—	S_2, S_5	—	
S_8	<i>S</i> ₁₀	—	<i>s</i> ₂	<i>S</i> ₂	
<i>S</i> 9	—	—	<i>s</i> ₁	—	
S_{10}	_	_	s ₂ , s ₅ , s ₈	_	

TABLE 16: Relational preference and relational moves

Note that different DMs may have different attitudes a conflict model. Take the water reservoir capacity conflict for example, DM 1 may hold discrete attitude, while DM 2 might be positive towards himself and negative towards DM 1. Similar to all the above mentioned attitude analysis procedure, one can take attitude analysis under any attitudes combinations.

	G 1 1	RNash		RGMR		RSMR			RSEQ				
е	States	DM1	DM2	RE	DM1	DM2	RE	DM1	DM2	RE	DM1	DM2	RE
	<i>s</i> ₁	Δ	Δ	•	Δ	Δ	•	Δ	Δ	•	Δ	Δ	٠
	<i>s</i> ₂		Δ			Δ			Δ			Δ	
a — 1	<i>S</i> ₃	Δ	Δ	٠	Δ	Δ	•	Δ	Δ	٠	Δ	Δ	•
$e_{11} = + e_{12} = 0$	S_4	Δ			Δ			Δ			Δ		
$e_{12} = 0$	S_5												
$e_{22} = +$	s ₆	Δ			Δ	Δ	•	Δ	Δ	•	Δ		
$e_{22} = 1$ $e_{21} = 0$	S_7	Δ			Δ			Δ			Δ		
$c_{21} = 0$	<i>S</i> ₈												
	S_9	Δ			Δ	Δ	•	Δ	Δ	•	Δ		
	<i>S</i> ₁₀	Δ			Δ			Δ			Δ		
	S_1	Δ	Δ	•	Δ	Δ	•	Δ	Δ	•	Δ	Δ	•
	<i>s</i> ₂		Δ			Δ			Δ			Δ	
$e_{11} = +$	<i>s</i> ₃	Δ	Δ	•	Δ	Δ	•	Δ	Δ	•	Δ	Δ	•
$e_{11} = +$ $e_{12} = +$	S_4	Δ	Δ	•	Δ	Δ	•	Δ	Δ	•	Δ	Δ	•
$c_{12} - \tau$	S_5		Δ			Δ			Δ			Δ	
$e_{22} = +$	s_6	Δ			Δ	Δ	•	Δ	Δ	•	Δ		
$e_{22} = +$ $e_{21} = +$	S_7	Δ			Δ			Δ			Δ		
$c_{21} = 1$	S_8												
	S_9	Δ			Δ	Δ	•	Δ	Δ	•	Δ		
	<i>S</i> ₁₀	Δ			Δ						Δ		
	S_1	Δ			Δ			Δ			Δ		
	<i>s</i> ₂	Δ	Δ	•	Δ	Δ	•	Δ	Δ	•	Δ	Δ	•
$e_{11} = -$	S_3												
$e_{11} = -$ $e_{12} = -$	S_4	Δ			Δ			Δ			Δ		
$e_{12} =$	S_5	Δ			Δ	Δ	•	Δ	Δ	•	Δ		
$e_{22} = -$	s ₆												
$e_{22} = -$ $e_{21} = -$	S_7	Δ			Δ			Δ			Δ		
$c_{21} =$	S_8	Δ	Δ	•	Δ	Δ	•	Δ	Δ	•	Δ	Δ	٠
	S_9		Δ			Δ			Δ			Δ	
	<i>S</i> ₁₀	Δ	Δ	٠	Δ	Δ	•	Δ	Δ	٠	Δ	Δ	•
	<i>S</i> ₁	Δ			Δ			Δ			Δ		
	<i>s</i> ₂												
$e_{11} = 0$	<i>s</i> ₃												
$e_{11} = 0$	S_4	Δ			Δ			Δ			Δ		
012 0	S_5												
$e_{22} = 0$	s ₆												
$e_{22} = 0$ $e_{21} = 0$	<i>S</i> ₇	Δ			Δ			Δ			Δ		
-21 -	S ₈												
	<i>S</i> 9												
	<i>s</i> ₁₀	Δ		-	Δ			Δ		-	Δ		
	<i>s</i> ₁	Δ	Δ	•	Δ	Δ	•	Δ	Δ	•	Δ	Δ	•
	<i>S</i> ₂	Δ	Δ	•	Δ	Δ	•	Δ	Δ	•	Δ	Δ	•
$e_{11} = +$	<i>S</i> ₃	Δ	Δ	•	Δ	Δ	٠	Δ	Δ	•	Δ	Δ	•
$e_{11} = + e_{12} = -$	<i>S</i> ₄	Δ			Δ		_	Δ		-	Δ		
	S_5	Δ		_	Δ	Δ	•	Δ	Δ	•	Δ		-
	- 5		Δ	•	Δ	Δ	٠	Δ	Δ	•	Δ	Δ	٠
$e_{22} = +$	s ₆	Δ	Δ	_			~			-		*	
$e_{22} = +$ $e_{21} = -$	s ₆ s ₇	Δ	$\Delta \Delta$	•	Δ	Δ	•	Δ	Δ	•	Δ	Δ	•
$e_{22} = +$ $e_{21} = -$	5 ₆ S ₇ S ₈	$\Delta \Delta$	Δ	•	Δ	Δ	•	Δ	Δ	•	Δ		•
$e_{22} = +$ $e_{21} = -$	s ₆ s ₇	Δ	Δ Δ Δ	•			•			•		$\Delta \\ \Delta \\ \Delta$	•

TABLE 17: Relational stability analysis results

CONCLUSIONS

DMs' attitude analysis is introduced under the framework of GMCR, and then applied to analyze a water reservoir capacity conflict to get more strategic insights. The analysis results show that DMs'

attitudescan have significant effect on DMs' preferences information as well as conflict resolutions, since DMs have to take both themselves' and others' preferences information into account in attitude analysis procedure. Thus, conflict analysis results that are more consistent with realities can be obtained through DMs' attitude analysis. Generally, DMs' positive attitude (either to himself or others) will contribute to the effective solve of a conflict. In addition, attitude analysis can detect the stability and applicability of equilibrium, as well as the robustness of a conflict analysis model. The conflict case study in this paper only has two DMs. Apply attitude analysis method to investigate conflicts with more than two DMs is a future work.

ACKNOWLEDGEMENT

This work was supported by the Scientific Innovation Project of Graduate in Jiangsu Province in China (CXZZ12-0263).

REFERENCES

- [1] J.Von Neumann, O.Morgenstern; Theory of Games and Economic Behavior, Princeton: University Press (1944).
- [2] N.Howard; Paradoxes of Rationality: Theory of Metagames and Political Behavior, MIT Press, Cambridge, Mass (1971).
- [3] N.M.Fraser, K.W.Hipel; Solving complex conflicts, IEEE Trans.Syst.Man Cybern., doi: 10.1109/TSMC. 1979.4310131, 9(12), 805–817 (1979).
- [4] N.M.Fraser, K.W.Hipel; Conflict Analysis: Models and Resolutions, North-Holland, New York (1984).
- [5] N.Howard; Confrontation analysis: how to win operations other than war, DoD C4ISR Cooperation Research Program, Washington, DC: The Pentagon (1999).
- [6] D.M.Kilgour, K.W.Hipel, L.Fang; The graph model for conflicts, Automatica, doi: 10.1016/0005-1098(87)90117-8, 23(1), 41-55 (1987).
- [7] L.Fang, K.W.Hipel, D.M.Kilgour; Interactive Decision Making: The Graph Model for Conflict Resolution, John Wiley, Hobo-ken, N.J (1993).
- [8] K.W.Li, K.W.Hipel, D.M.Kilgour, L.Fang; Preference uncertainty in the graph model for conflict resolution. Systems, Man and Cybernetics, Part A: Systems and Humans, IEEE Transactions on, doi: 10.1109/TSMCA.2004.826282, **34(4)**, 507-520 (**2004a**).
- [9] J.Yu, M.Zhao, D.Sun, J.Dong; Research on the water pollution conflict between the upstream area and the downstream area in a river basin based on GMCR, Journal of Hydraulic Engineering, 44(12), 1389-1398 (2013).
- [10] L.Hamouda, D.M.Kilgour, K.W.Hipel; Strength of preference in the graph model for conflict resolution, Group Decision and Negotiation, doi: 10.1023/B:GRUP.0000045751.21207.35, **13**(5), 449-462 (**2004**).
- [11] H.Xu, K.W.Hipel, D.M.Kilgour; Multiple levels of preference in interactive strategic decisions, Discrete Applied Mathematics, doi: 10.1016/j.dam.2009.06.032, **157**(**15**), 3300-3313 (**2009a**).
- [12] K.W.Hipel, D.M.Kilgour, M.A.Bashar; Fuzzy preferences in multiple participant decision making, Scientia Iranica, doi: 10.1016/j.scient.2011.04.016, 18(3), 627-638 (2011).
- [13] M.A.Bashar, D.M.Kilgour, K.W.Hipel; Fuzzy preferences in the graph model for conflict resolution, Fuzzy Systems, IEEE Transactions on, doi: 10.1109/TFUZZ.2012.2183603, **20(4)**, 760-770 (**2012**).
- [14] D.M.Kilgour, K.W.Hipel, L.Fang, X.Peng; Coalition analysis in group decision support, Group Decision and Negotiation, doi: 10.1023/A:1008713120075, 10(2), 159-175 (2001).
- [15] T.Inohara, K.W.Hipel; Coalition analysis in the graph model for conflict resolution, Systems Engineering, doi: 10.1002/sys.20104, 11(4), 343-359 (2008a).
- [16] T.Inohara, K.W.Hipel; Interrelationships among noncooperative and coalition stability concepts, Journal of Systems Science and Systems Engineering, doi: 10.1007/s11518-008-5070-1, 17(1), 1-29 (2008b).
- [17] J.Ma, K.W.Hipel, M.De; Devils lake emergency outlet diversion conflict, Journal of environmental management, doi: 10.1016/j.jenvman.2010.08.027, 92(3), 437-447 (2011).
- [18] K.W.Li, D.M.Kilgour, K.W.Hipel; Status quo analysis of the Flathead River conflict, Water Resources Research, doi: 10.1029/2003WR002596, 40(5) (2004b).
- [19] K.W.Li, K.W.Hipel, D.M.Kilgour, D.Noakes; Integrating uncertain preferences into status quo analysis with applications to an environmental conflict, Group Decision and Negotiation, doi: 10.1007/s10726-005-9003-9, 14(6), 461-479 (2005).

- [20] L.Fang, K.W.Hipel, D.M.Kilgour, X.Peng; A decision support system for interactive decision making—part I: Model formulation, IEEE Trans.Syst.Man Cybern., Part C, doi: 10.1109/TSMCC.2003.809361, 33(1), 42– 55 (2003a).
- [21] L.Fang, K.W.Hipel, D.M.Kilgour, X.Peng; A decision support system for interactive decision making—part II: Analysis and output interpretation, IEEE Trans.Syst.Man Cybern., PartC, doi: 10.1109/TSMC C.2003.809360, 33(1), 56–66 (2003b).
- [22] K.W.Hipel, D.M.Kilgour, L.Fang, X.Peng; The decision support system GMCR in environmental conflict management, Applied Mathematics and Computation, doi:10.1016/S0096-3003(96)00170-1, 83(2), 117-152 (1997).
- [23] H.Xu, K.W.Hipel, D.M.Kilgour; Matrix representation of solution concepts in multiple-decision-maker graph models, Systems, Man and Cybernetics, Part A: Systems and Humans, IEEE Transactions on, doi: 10.1109/TSMCA.2009.2007994, 39(1), 96-108 (2009b).
- [24] D.Krech, R.S.Crutchfield, E.L.Ballachey; Individual in Society: A Textbook of Social Psychology, New York, McGraw-Hill (1962).
- [25] T.Inohara, K.W.Hipel, S.Walker; Conflict analysis approaches for investigating attitudes and misperceptions in the War of 1812, Journal of Systems Science and Systems Engineering, doi: 10.1007/s11518-007-5042-x, 16(2), 181-201 (2007).
- [26] T.Inohara, K.W.Hipel; Interrelationships among attitude-based and conventional stability concepts within the Graph Model for Conflict Resolution, in: 2009 IEEE International Conference on Systems, Man, and Cybernetics, Hyatt Regency Riverwalk, San Antonio, Texas, USA, 1156–1161 October 11–14 (2009).
- [27] S.Bernath Walker, K.W.Hipel, T.Inohara; Strategic decision making for improved environmental security: coalitions and attitudes in the Graph Model for Conflict Resolution, Journal of Systems Science and Systems Engineering, 18(4), 461–476 (2009).
- [28] Meng Bo; The conflict analysis method and application with fuzzy preference information[J], Systems Engineering, 6, 36-41 (1991).