

A STUDY OF REFRACTIVE INDICES OF 3-(4-FLUOROPHENYL)-1-PHENYLPROP-2-EN-1-ONE IN METHANOL AND BENZENE MIXTURES 298K

S. K. CHAVAN^{*} and B. A. GOP

P.G. Department of Chemistry, D.B.F Dayanand College of Arts and Science, SOLAPUR – 413002 (M.S.) INDIA

ABSTRACT

3-(4-Fluorophenyl)-1-phenylprop-2-en-1-one has been synthesized and characterized by M.P, Infrared spectroscopy, thin layer chromatography, ¹H NMR and gas chromatography mass data. The refractive indices of 3-(4-fluorophenyl)-1-phenylprop-2-en-1-one in methanol and benzene mixtures (0-100%) by weight been measured at 298 K. The data obtained was utilized to calculate various parameters such as molar refraction (R_m), polarisability constant (α), molar volume (V_m), free volume (V_f) internal pressure (π_i), Rao's molar sound velocity (Rm) and specific refraction (r), which was used to estimate the nature of dipole and solute-solvent, solvent-solvent interactions.

Key words: Refractive index, Mole fraction, Polarisability, Molar refraction, Molar volume, Free volume.

INTRODUCTION

Essential biological molecule varieties are made from aromatic ketone called Chalcone. Chalcones are also known as phenyl styryl ketone and benzalacetophenone. They have anti-bacterial activity, anti-fungal activity, anti-tumor activity and antiinflammatory activities.

An aldol condense reaction between acetophenone and benzaldehyde in presence of base makes chalcones, which calls Claisen-Schmidt condensation. In this reaction, carbonyl group makes new carbon-carbon bond. By the presence of reactive α , β unsaturated keto function in chalcone is seen to be responsible for their antimicrobial activity¹. In recent times, chalcones are reviewing for their different activities. Chalcone is key compound for synthesis of more biologic importance heterocyclic compounds so medicinal chemists have

^{*}Author for correspondence; E-mail: dr_skchavan@yahoo.co.in, gop.balaji@yahoo.com; Ph.: +91-9423588618

vast interest to make chalcones general methods are used for making 3-(4-fluorophenyl)-1-phenylprop-2-en-1-one by the use strong base like potassium hydroxide.

Various chalcones were synthesized by many researchers²⁻⁶. They are known to exhibit various biological properties viz antimalarial, antifungal, antibacterial antiinflammatory antituberculosis activity. Now a day the knowledge of the thermodynamic and acoustical properties of liquid mixtures with chalcones is of immense importance for understanding the molecular interactions between the components.

The study of refractive index is an important property to understand the structural arrangement of atoms in molecule and many researchers Wagh⁷ has been studied molar refraction and polarisability constants of substituted chalcones and ketones. The study of refractive indices of mixed solvents is done by many co-workers.⁸⁻¹¹

The present work deals with the study of measurement of refractive index of 3-(4-fluorophenyl)-1-phenylprop-2-en-1-one in methanol and benzene media was done by refractive index measurement different parameters such as molar refraction, polarisability and specific refraction have been calculated at 298 K.

EXPERIMENTAL

All chemicals used were of analytical reagent (AR) grade (Rankem). Binary liquid mixtures of methanol and benzene (0-100% by weight) were prepared in airtight stoppard volumetric flasks to minimize leakage of volatile liquids. The weighing was done by using electronic balance with a Precision \pm 0.001 mg. The double walled capillary pycnometer was used for the measurement of densities of mixtures with an accuracy 0.1 Kg/m³. Cannon Ubbelohde viscometer was used for the measurement of viscosity with an accuracy of 0.05%. The flow of time solutions (ts) were measured with a digital stop clock with an accuracy of \pm 0.01s (Model RACER) Abbe's refractometer having accuracy with (\pm 0.01 units) is used for the measurement of refractive index. The temperature of prism box was maintained constant by circulating water from thermostat at 298 K.

Synthesis

A mixture of 4'-fluoroacetophenone (10 mmol) and benzaldehyde (10 mmol) was stirred for 24 hrs in presence of KOH as a catalyst the product was isolated and recrystallized from ethanol. The purity of compound was checked by thin layer chromatography, melting point, the characterization of synthesized compound was done by IR, ¹H NMR and gas chromatography mass spectroscopy data.

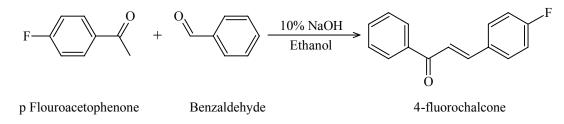


Fig. 1: Structure of synthesized compound along with its IUPAC name

Spectra of synthesized compounds

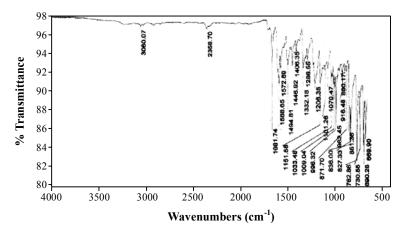


Fig. 2: IR Spectra of synthesized compound

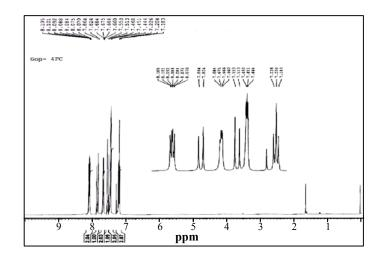


Fig. 3: ¹H NMR Spectra of synthesized compound

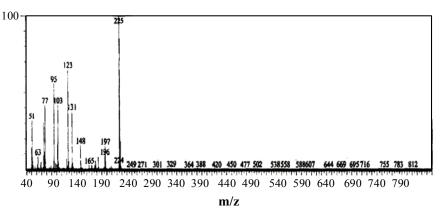


Fig. 4: Mass spectra of synthesized compound

RESULTS AND DISCUSSION

In the present work, the preparation of different solutions by varying the percentage of methanol (0-100% by weight) with addition of chalcones this solution are used for investigation of refractive index measurement. The results obtained for varying in % of methanol are listed in Table 1. The refractive index values decreases¹²⁻¹³ with increase in % of methanol and decrease in benzene this may be due to dispersion force which is the molecular force, results in decrease in molar refraction and polarizability. The linear decrease in Rao's molar sound function (Rm) and molar compressibility (W) suggests the absence of complex and aggregates formation takes place in both methanol and benzene.

The decrease in free volume¹⁴ (V_f) indicate the increase of cohesive forces and vice versa in the solution of methanol and benzene. The decrease in free volume (Vm) causes increase in internal pressure and vice versa the increase in internal pressure¹⁵ (π_i) is the resultant forces of attraction between the molecules in solution suggests the solute-solvent interactions as shown in Table 2.

Thus, it may predicted that for binary liquid mixtures on addition of 3-(4-fluorophenyl)-1-phenylprop-2-en-1-one there is decrease in molar refraction as well as polarizability this decrease is due to the fact that the solute-solvent interaction may be more strong than solvent-solvent interactions.

The molar refraction of solvent and solution mixtures¹⁶⁻¹⁷ were determined from,

$$R_{M-B} = \frac{n^2 - 1}{n^2 - 2} \times \{(x_1m_1 + x_2m_2)|d\}$$

Where, $R_m =$ Molar refraction

 X_1 = Mole fraction of solvent

N = R.I of Solution

 X_2 = Mole fraction of solution

 M_1 , M_2 = Molecular weights of solvent

D = Density of solution and solution

The polarisability constant $^{18}(\alpha)$ of solution was calculated using equation,

$$\alpha = \frac{3 R_m}{4 \pi No}$$

Where, $\alpha =$ Molar polarisability

 N_0 = Avogadro's number = 6.023 x 10²³

Effective molecular mass¹⁹ can be calculated (M_{eff}) the relation

$$M_{\rm eff} = \sum X_i M_i$$

Where, Xi = Mole fraction²⁰ and Mi = molecular weight of ith component.

The molar volume (V_m) can be calculated by the Equation,

$$V_{\rm m} = \frac{M_{\rm eff}}{\rho_0}$$

Free volume²¹ was calculated by,

$$V_{\rm f} = \frac{\left(M_{\rm eff} \times U\right)^{3/2}}{K\eta}$$

Where, $K = 4.028 \times 10^9$ for all liquids, which is a temperature independent constant.

The Rao's molar sound function²² (R_m) was calculated by equation,

$$R_{\rm m} = \frac{M_{\rm eff} \times U}{K \times \eta}$$

The results obtained are listed in Table 1 and 2.

Physical parameters								
% of Methanol (by weight)	Density (g/cm ³)	Refractive index (n)	Specific refraction (r)	Molar refraction (R _m)	Polarizability constant (α) x 10 ⁻²³			
0	0.8690	1.504	0.3316	25.870	1.0250			
10	0.8535	1.467	0.3248	22.381	0.8871			
20	0.8456	1.450	0.3179	19.577	0.7759			
30	0.8406	1.434	0.3109	17.280	0.6849			
40	0.8337	1.421	0.3036	15.347	0.6083			
50	0.8245	1.404	0.2962	13.712	0.5435			
60	0.8183	1.390	0.2887	12.306	0.4878			
70	0.8109	1.375	0.2811	11.087	0.4394			
80	0.8047	1.360	0.2733	10.018	0.3971			
90	0.7988	1.349	0.2653	09.073	0.3596			
100	0.7830	1.320	0.2572	08.232	0.3263			

Table 1: Density, refractive index, molar refraction, specific refraction and polarizability
constant of 3-(4-fluorophenyl)-1-phenylprop-2-en-1-one in Benzene + Methanol
mixture at 298 K

Table 2: Mole fraction, effective molecular weight, molar volume, free volume, internal
pressure and molar sound velocity of 3-(4-fluorophenyl)-1-phenylprop-2-en-1-one
in Benzene + Methanol mixture at 298 K

% Methanol . (by weight)	Mole fraction		Effective molecular	Molar volume	Free volume	Internal pressure	Rao's molar sound
	X ₁	X ₂	weight (M _{eff})	(V _m) m ³ mol ⁻¹	$(V_f) \times 10^{-7}$ m ³ mol ⁻¹	$(\pi_i) \times 10^3$ atm	velocity (Rm) m/s
0	0.0000	1.0000	78.000	89.760	2.2250	40.790	980.52
10	0.1977	0.8022	68.900	80.110	0.8011	61.853	862.94
20	0.3568	0.6432	61.587	72.210	0.6399	71.439	774.64
30	0.4874	0.5128	55.578	65.657	0.5407	80.516	701.13
40	0.5966	0.4034	50.555	60.125	0.4580	90.239	638.59

Cont...

% - Methanol (by weight)	Mole fraction		Effective	Molar	Free	Internal	Rao's molar
	X ₁	X ₂	molecular weight (M _{eff})	volume (V _m) m ³ mol ⁻¹	volume (V _f) × 10 ⁻⁷ m ³ mol ⁻¹	$pressure (\pi_i) \times 10^3 atm$	sound velocity (Rm) m/s
50	0.6893	0.3107	46.293	55.566	0.3992	99.568	588.64
60	0.7689	0.2310	42.628	51.587	0.3498	109.33	545.75
70	0.8381	0.1619	39.447	48.133	0.3120	118.95	506.23
80	0.8987	0.1013	36.660	45.085	0.2813	128.62	472.93
90	0.9523	0.0477	34.194	42.445	0.2617	137.16	443.11
100	1.0000	0.0000	32.000	40.562	0.2473	144.07	420.17

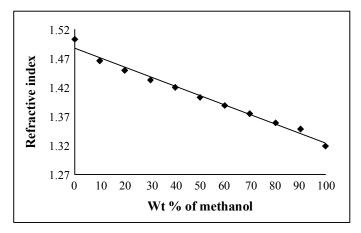


Fig 5: Relation between refractive index and % composition of methanol

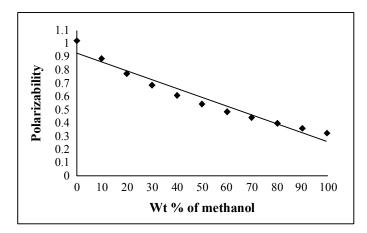


Fig 6: Relation between polarizability and % composition of methanol

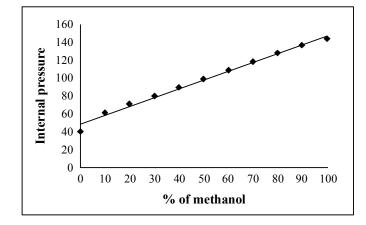


Fig 7: Relation between internal pressure and % composition of methanol

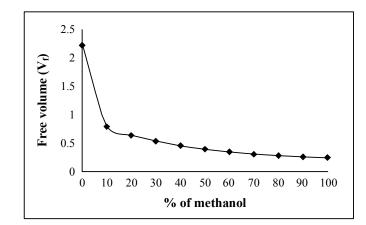


Fig 8: Relation between free volume and % composition of methanol

CONCLUSION

For binary liquid mixtures, on addition of 3-(4-fluorophenyl)-1-phenylprop-2-en-1there was a decrease in molar refraction as well as polarizability. This decrease is due to the fact that the solute-solvent interaction may be more strong than solvent-solvent interactions.

ACKNOWLEDGEMENT

Authors are thankful to Incharge, Computer Science Department, Shivaji University, Kolhapur and In charge, Instrumentation Department, Solapur University, Solapur for providing facilities regarding characterization of samples.

REFERENCES

- 1. Y. R Prasad, A. L Rao and Rambabu, E-J. Chem., 5(3), 461 (2008).
- 2. S. J. Won, C. T Liu, L. T Tsao, H. H. Ko, J. P. Wang and C. N. Lin, Eur. J. Med. Chem., **40**, 103 (2005).
- 3. D. C. Yu, L. V. Panfilova and E. I. Boreko. Pharm. Chem., 16, 103 (1982).
- 4. V. A. Kodnur, G. R. Pandhare, A. G Gadhave and B. K. Uphade, Ras. J. Chem., **4(2)**, 437 (2011).
- Y. M. Lin, Y. Zhou, M. T. Flavin, L. M. Zhou, W. Nie and F. Chingehen, Bioorg. Med. Chem., 10, 2795 (2002).
- 6. T. N. Doan and D. T. Tran, Pharmacology and Pharmacy, 2, 282 (2011).
- 7. S. S. Wagh, An Int. J.-114, **12(7)**, 20 (2013).
- 8. R. Prasad and A. Rahaman, Int. J. Chem. Sci., 7(2), 1447 (2009).
- 9. R. Ravichandran and M. Rajendran, J. Chem. Bio. Phy. Sci. Sec. A, 3(4), 2446 (2013).
- 10. R. Talegaonkar, A. S. Burghate and S. A. Wadal, Orient. J. Chem., 27(3), 1285 (2011).
- 11. U. P. Meshram and B. G. Khobragade, J. Chem. Pharm. Res., **3(3)**, 77-82 (2011).
- 12. S. S. Ubarhande, A. S. Burghate, B. N. Berad and J. D. Turak, Ras. J. Chem., 4(3), 585 (2011).
- 13. K. Saravanakumar, R. Baskaran and T. R. Kubendran, J. App. Sci., 10, 1616 (2010).
- 14. P. S. Nikam and M. Hasan, Asian J. Chem., 5(2), 319 (1993).
- 15. S. Thirumaran and R. Murugan, J. Chem. Pharm. Res., 2(1), 53 (2010).
- 16. A. N. Sonar and N. S. Pawar, Rasayan J. Chem., **3(2)**, 250 (2010).
- 17. N. Santhi and P. L. Saharathinam, Int. J. Res. Org. Chem., 3(2), 6 (2013).
- 18. R. K. Shukla and S. N. Dixit, Orbital J. Chem., Campo Grande, 2(4), 356 (2010).
- 19. Shaik Babu, E. J. Chem., 8(SI), 330 (2011).
- 20. R. Kavitha and S. Jayakumar, Publications of Problems & Application in Engineering Research-Paper, **4(1)**, 27 (2013).
- 21. Chetana B. Patil and S. K. Mahajan, J. Pharm. Sci. & Res., 1(3), 11 (2009).
- 22. J. Chandrasekaran and P. Ilayabarathi, Rasayan J. Chem., 4(2), 387 (2011).

Revised : 28.11.2015

Accepted : 30.11.2015